

BEGINNING UKULELE eBOOK © PLAY MUSIC COMPANY To accompany the BEGINNING UKULELE WORKSHOP

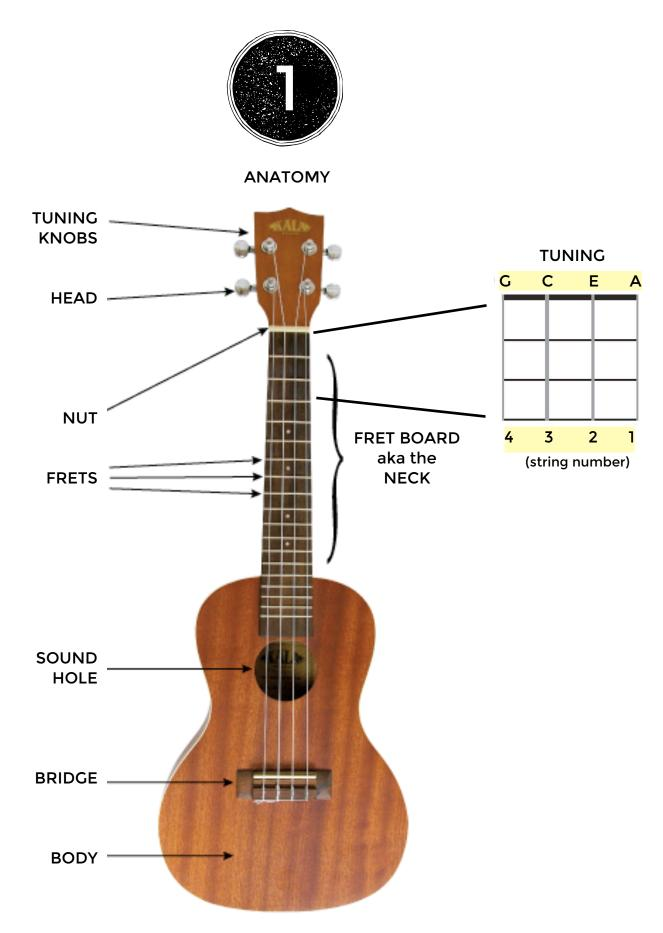
# BEGINNING UKULELE eBOOK © PLAY MUSIC COMPANY

# Ukulele (noun) ook uh lay lay:

A small four-stringed guitar of Hawaiian origin from late 19th century, literally meaning "jumping flea."

### **TABLE OF CONTENTS**

1	/	Anatomy Of An Uke	Page 3
2	/	Tuning	Page 4
3	/	Posture	Page 5
4	/	Strumming	Page 6
5	/	Chords	Page 7
		Chord Diagrams	Page 8
6	/	Song Index	Page 9





#### TUNING

"Sometimes, it is in the slightly out of tune toy piano or ukulele where we find charm" -Anonymous

## That is only sometimes true.

If your ukulele is not in tune, no amount of effort or hard work will help you sound better. In turn, there is a good chance your confidence will deflate.

## So tune up, buttercup!

#### **STRINGS**

- 1 A (highest pitch)
- 2 E
- 3 C
- 4 G (lowest pitch)

#### **USING YOUR TUNER**

#### **GOAL: ACTIVATE THE MIDDLE LIGHT**

(usually green, sometimes red)

If the string is off pitch, it will activate the light either to the left or right. LEFT - the string is flat, or slightly under pitch. Slowly TIGHTEN the string. RIGHT - the string is sharp, or slightly above pitch. Slowly LOOSEN the string.

# \*\* MAKE SURE TO MATCH THE CORRECT KNOB TO THE CORRECT STRING **BEFORE YOU BEGIN TURNING IT**



An electronic or battery operated tuner runs appx. \$10-20 at your local music store or online (Craigstlist, Amazon, etc.)




#### **POSTURE**

LEFT HAND (LH)







C URVE your hand - like you are holding a golf ban L OOSE GRIP - Shoulders, arms, and hands E YE TO EYE - with top of the guitar neck F LAT angle - between wrist and forearm

If you are slouching while you practice or play your ukulele, or anything else for that matter, YOUR BACK WILL BE SORE. So stretch out and sit on up.

#### **NOTE:**

Chord and strumming charts do not always indicate which fingers to place where. For the sake of learning, the following key will be used in this e-book and corresponding workshop:

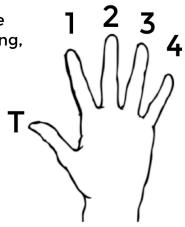
LT - Left Hand Thumb

L1 - Left Hand Index Finger

R2 - Right Hand Middle Finger

**R3 - Right Hand Ring Finger** 

etc...





#### **STRUMMING**

Traditionally, strumming on the ukulele is a fluid rotation of two motions:

- A down and outward pluck with the pad of your right thumb (generally on the G or C string)
- A downward motion using your right hand fingernails over the high strings (generally on the C, E, and A strings)

What differentiates the rhythm and feel of one song from the next Depends on which motions (or beats) are silent.

Start with the simple strum below and repeat it using only one chord. Once that has been mastered, repeat the same strum pattern, switching between two- and three-chord patterns, playing one full measure of each chord

**SIMPLE UKULELE STRUM PATTERN** (with one measure of corresponding beats)

1 3 & & & Thumb **Fingernails** Thumb Fingernails Thumb **Fingernails** Thumb **Fingernails** 

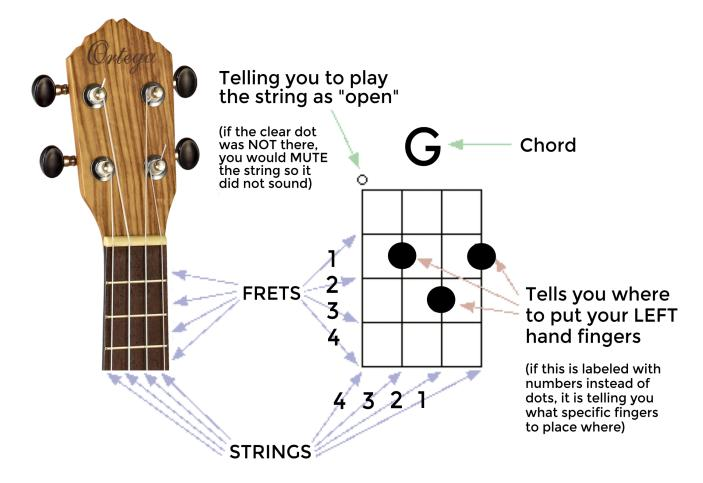
### **VARIATIONS ON CHORD PATTERNS**

- Am
- Am
- F G
- G Am
- G C D (D7)



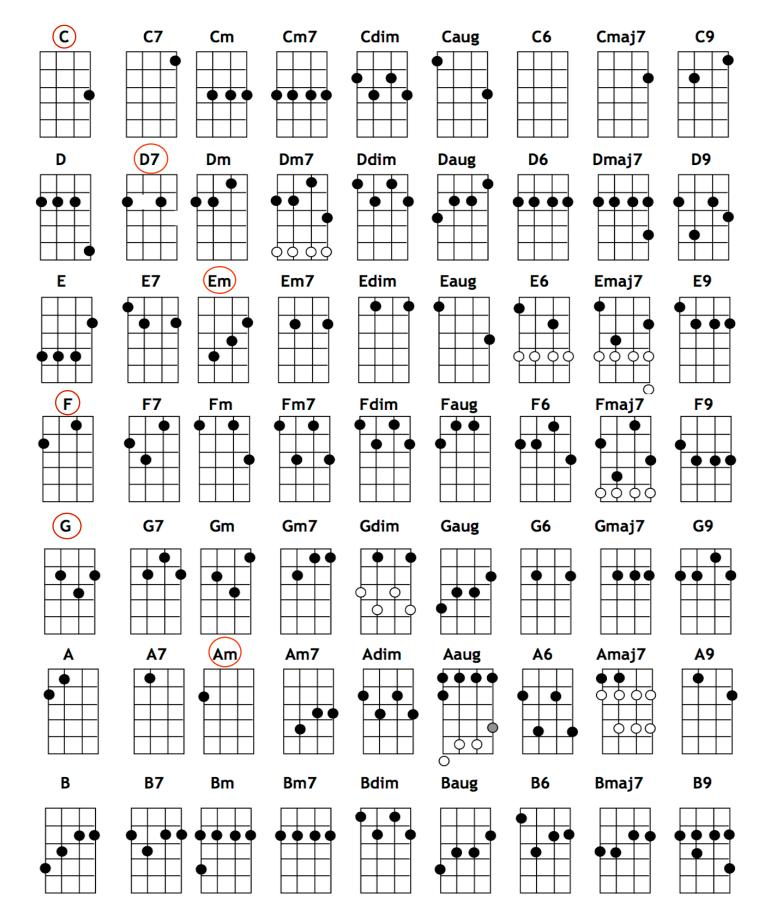
### **CHORDS**

"Reading a chord chart is like a musical version of Battleship, where the number/letter pinpoint is fret/string."



Sample: G Chord (from left to right, place )

- Open 4th String
- String 3, Fret 2 (S3, F2)
- String 2, Fret 3 (S2, F3)
- String 1, Fret 2 (S1, F2)



The RED CIRCLES indicate the chords used in the song index included in part six.



## **SONG INDEX**

**CHORDS USED** 

Appendix 1..... Eleanor Rigby (Beatles) F. Am

Appendix 2 . . . . . . . . You Are My Sunshine C, F, G

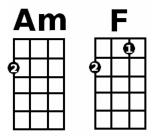
Appendix 4 . . . . . . Ring of Fire (Johnny Cash) G. C. D7

Appendix 3 . . . . . . Somewhere Over the Rainbow C, F, G, Am, Em

## **Additional 3-Chord Songs:**

All Shook Up **Amazing Grace** Blowin' In the Wind I Saw Her Standing There I Walk the Line Old McDonald Had a Farm Silent Night Stand By Me **Three Little Birds** Turn, Turn, Turn When the Saints Go Marching In You Are My Sunshine

# **ELEANOR RIGBY**



F Am Ah, look at all the lonely people (2x)

Am

Eleanor Rigby, picks up the rice in the church

F

where a wedding has been, lives in a dream.

Am

Waits at the window, wearing the face

F

that she keeps in a jar by the door, who is it for?

Am F Am
All the lonely people, where do they all come from?
Am F Am

All the lonely people, where do they all belong?

Am

Father McKenzie, writing the words

F

of a sermon that no one will hear, no-one comes near.

Am

Look at him working, darning his socks

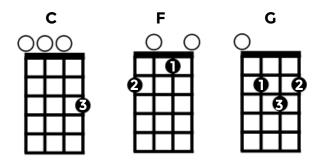
F

in the night when there's nobody there, what does he care?

# **Repeat Chorus and Intro**

Eleanor Rigby died in the church and was buried along with her name, nobody came. Father McKenzie, wiping the dirt from his hands as he walks from the grave, no-one was saved. All the lonely people...

# YOU ARE MY SUNSHINE



## **CHORUS**

C

You are my sunshine, my only sunshine. You make me

Happy when skies are grey. You'll never

C (opt. Am)

Know, dear, how much I love you. Please don't

C G(7)

Take my sunshine away.

(Repeat same chord progression for additional verses and choruses)

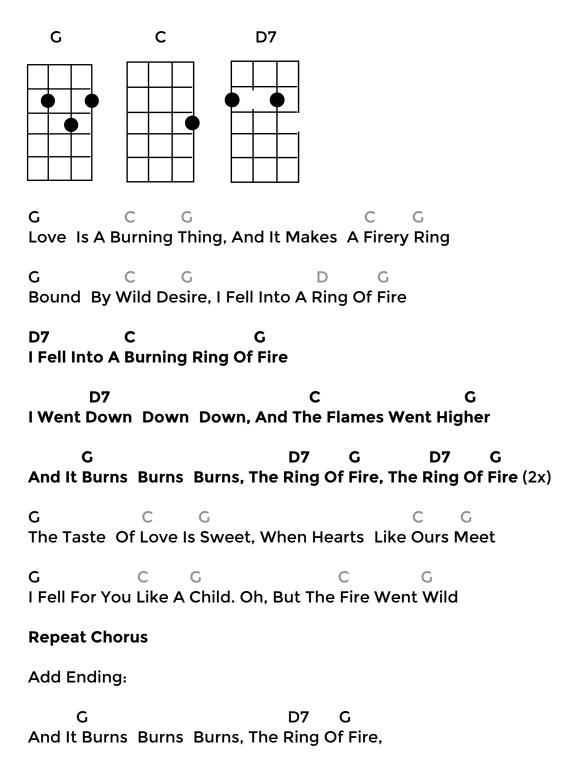
#### Verse 2

The other night, dear, as I lay sleeping, I dreamed I held you in my arms. When I awoke, dear, I started praying That this love would go on and on and on.

## **Repeat Chorus**

You are my sunshine, my only sunshine. You make me happy when skies are grey. You'll never know, dear, how much I love you. Please don't take my sunshine away.

# RING OF FIRE



**D7** 

The Ring Of Fire, The Ring Of Fire

# SOMEWHERE OVER THE RAINBOW

